

Company Presentation
German Equity Forum

Frankfurt/Main
28 November 2023





Agenda

- 1) Energiekontor at a glance
- 2) Financial year 2022
- 3) First half-year 2023
- 4) First nine months 2023
- 5) Outlook and mid-term strategy
- 6) Share and shareholder structure
- 7) Additional information

A solid business policy and extensive experience in renewable energies for >30 years

We are a leading German project developer and operator of onshore wind and solar parks

- Founded in Bremerhaven, Germany, in 1990
- Headquartered in Bremen
- Additional offices in Germany and abroad (UK, PT, FR, US)
- IPO in 2000 (German Stock Exchange, General Standard)
- SDAX and TecDAX listed
- More than 220 employees



The three pillars of our success – Our business divisions

Project development & sales (onshore wind, solar)

Covering the entire value chain from acquisition, planning, commissioning to sale; incl. repowering



Power generation in the Group's own wind and solar parks Recurring revenues from the sale of electricity generated in the Group's own wind and solar parks (40 in total as at 30/09/2023)



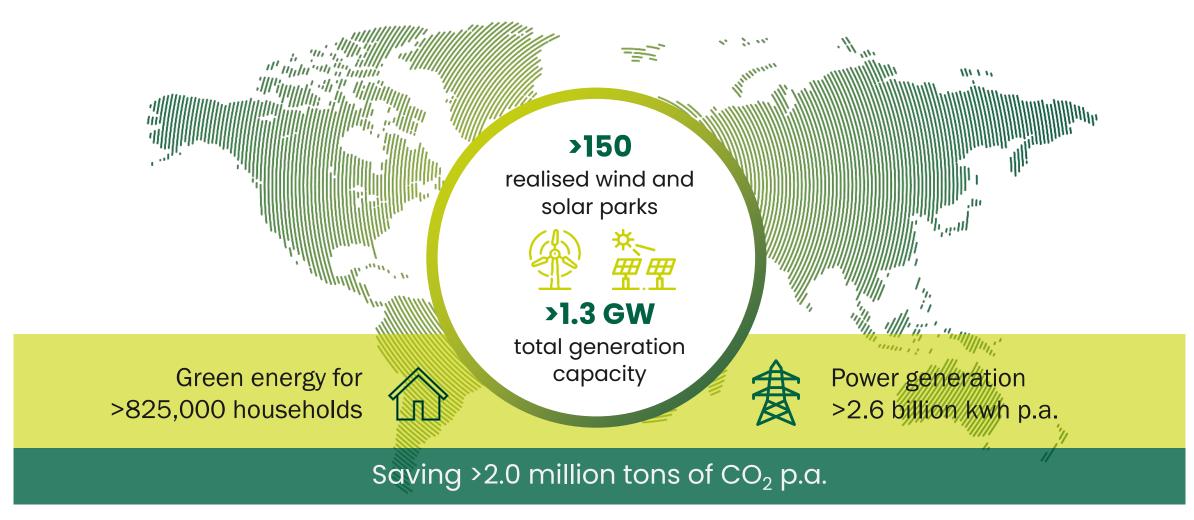
Operation, development & others

Cost efficiency measures and services after commissioning to optimise value creation via technical & operational management of parks, innovations, cost cutting measures



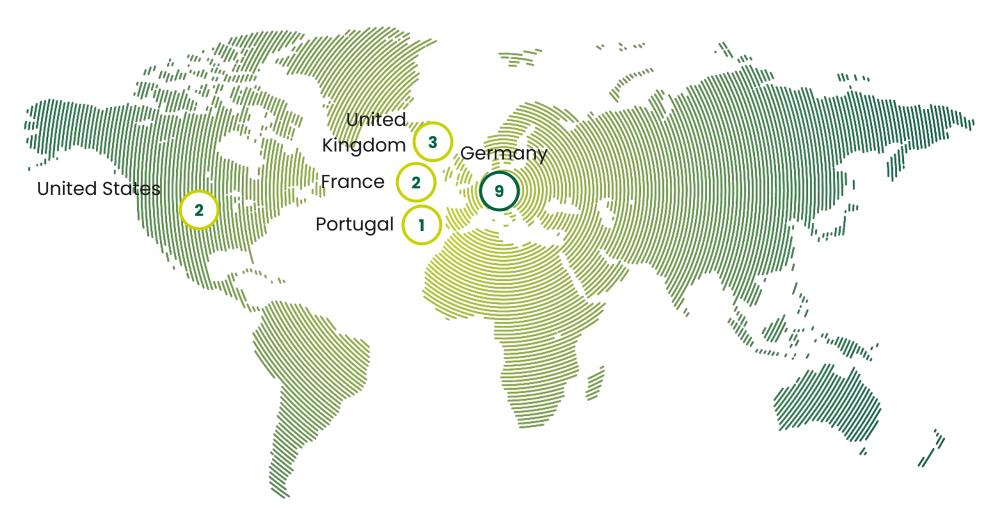


We can look back on a strong track record with >150 realised projects so far



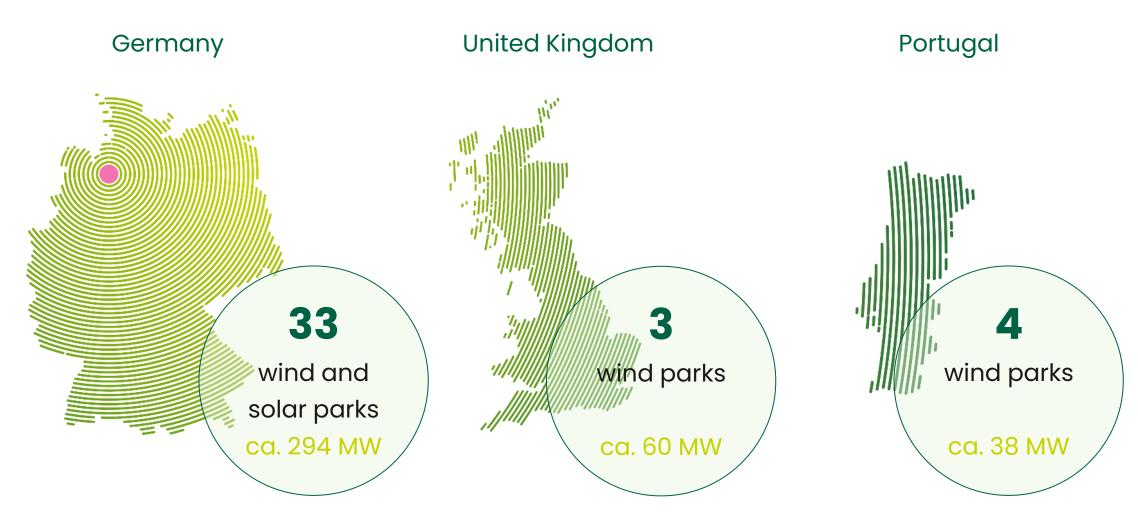


Energiekontor at a glance We are close to the market – Across 5 countries at 17 company sites





As an IPP, we are well positioned with a total of >390 MW own capacity (growing)






Pioneers of change – Our mission statement is more relevant than ever before

100% renewable energy

As a pioneer in renewable energy, we are actively shaping the transition to 100% renewables. Concentrating on our core competences and innovation will drive our business to a successful future.

Individual responsibility and autonomy

We support a high level of individual responsibility and create room for autonomy at all levels as they are the preconditions for creativity, flexibility and in achieving our goals.



Team spirit and collegiality


We encourage team spirit and collegiality as they are the key to our success.

Financial stability and sustainable growth

The financial stability of our company is the basis for sustainable growth and plays a key-role in our long-term strategy.

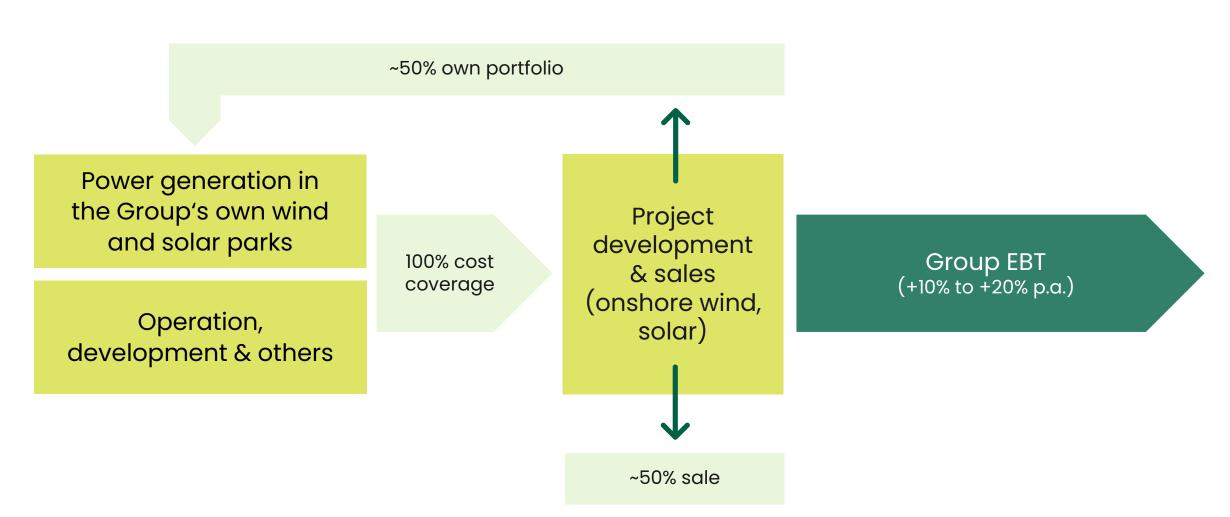


Taking an active role in shaping the future - Our vision is 100% renewable energy



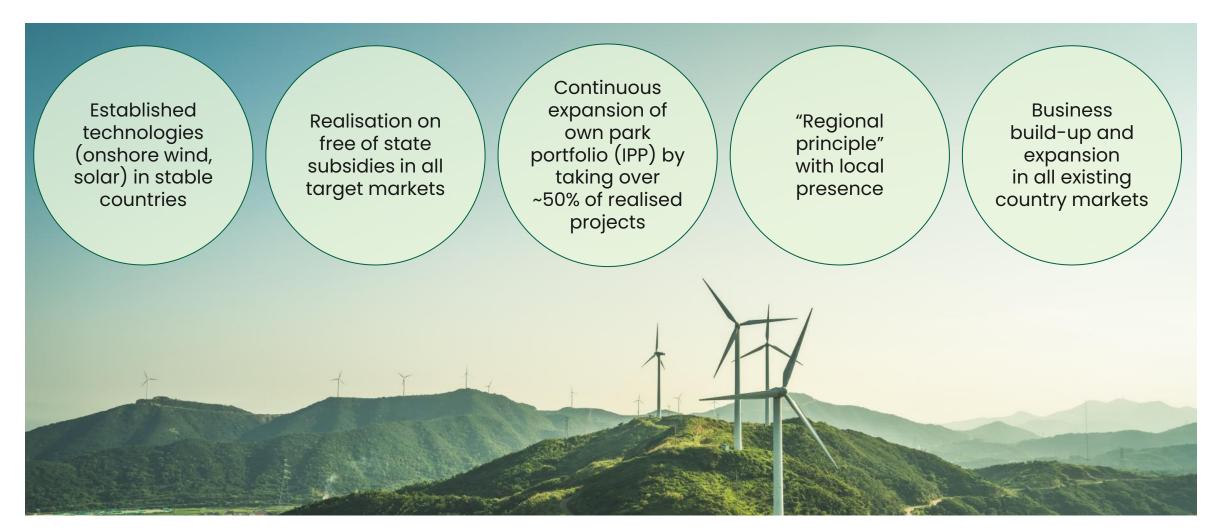


We grow organically and sustainably while maintaining our financial stability





As a pioneer of the energy transition, we focus on our main strategic points





The regional presence of our teams is our strategic success factor

Decentralised structures and hierarchies

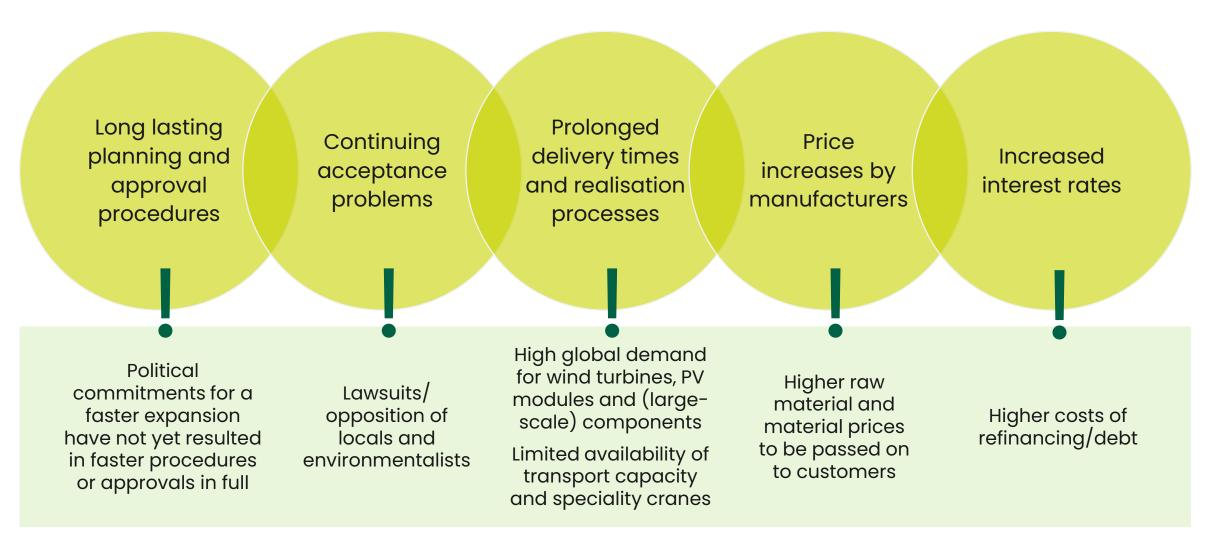


Close
proximity to
relevant
stakeholders,
land owners
and local
authorities





Economic and political market conditions - Current challenges





Economic and political market conditions – Counter measures

Leverage improved regulatory conditions

New transaction structures for project sales

Secured
electricity
remuneration
for existing
parks

Increased profitability of construction projects with EEG tariffs

Additional boost by optimisation measures



First political
decisions made in DE,
e.g. acceleration of
approval processes
or simplified supplementary applications
(e.g. repowering)

Turnkey projects
(full development
incl. commissioning)
vs. ready-to-build
(incl. building permits
and the main construction contracts)

Attractive PPAs
(1-2 yrs) or direct
marketing for (post)
EEG parks as well as
third-party parks
managed by
Energiekontor

Applying temporary "opt-out" options and concluding short-term PPAs (1-5 yrs) Strong and continuous focus on measures to reduce costs and increase efficiency (e.g. new 24/7 control centre)



Agenda

- 1) Energiekontor at a glance
- 2) Financial year 2022
- 3) First half-year 2023
- 4) First nine months 2023
- 5) Outlook and mid-term strategy
- 6) Share and shareholder structure
- 7) Additional information



Financial year 2022
Profit and loss statement (Group)

In € million	2022	2021	Change
Sales	187.6	156.5	19.9%
Total output	255.7	266.3	-4.0%
EBITDA	99.8	81.7	22.2%
EBIT	80.0	61.7	29.7%
EBT	62.9	44.9	40.1%
Group result	44.5	36.2	22.9%
Earnings per share (in €)	3.18	2.54	25.2%





Financial year 2022 Balance sheet (Group)

In € million	31/12/2022	31/12/2021	Change
Cash & cash equivalents	127.0	100.0	27.0%
Long-term liabilities	342.8	263.3	30.2%
Short-term liabilities	167.1	180.9	-7.6%
Equity	123.7	82.2	50.5%
Equity ratio (in %)	19.5	14.6	4.9 pp
Balance sheet total	633.6	562.0	12.7%





Agenda

- 1) Energiekontor at a glance
- 2) Financial year 2022
- 3) First half-year 2023
- 4) First nine months 2023
- 5) Outlook and mid-term strategy
- 6) Share and shareholder structure
- 7) Additional information



2022

First half-year 2023

Operational progress

Continued growth course in H1 2023

Wind/solar Generation Wind/solar Generation park projects capacity (number) (MW/MWp) (number) (MW/MWp)

>80% of total track record since 1990 (1.3 GW)

>1/3 utility scale solar PV

Project sales	4	116	8	96
Under construction	11	ca. 214	10	165
Commissioned	2	56	11	94
Building permits (available)	26	ca. 820	22	750
Own portfolio (number of own parks)	40	ca. 384	40	384
Project pipeline (excl. US project rights)		10.0 GW ¹		9.6 GW
Project pipeline (incl. US project rights)		10.8 GW ¹		10.2 GW

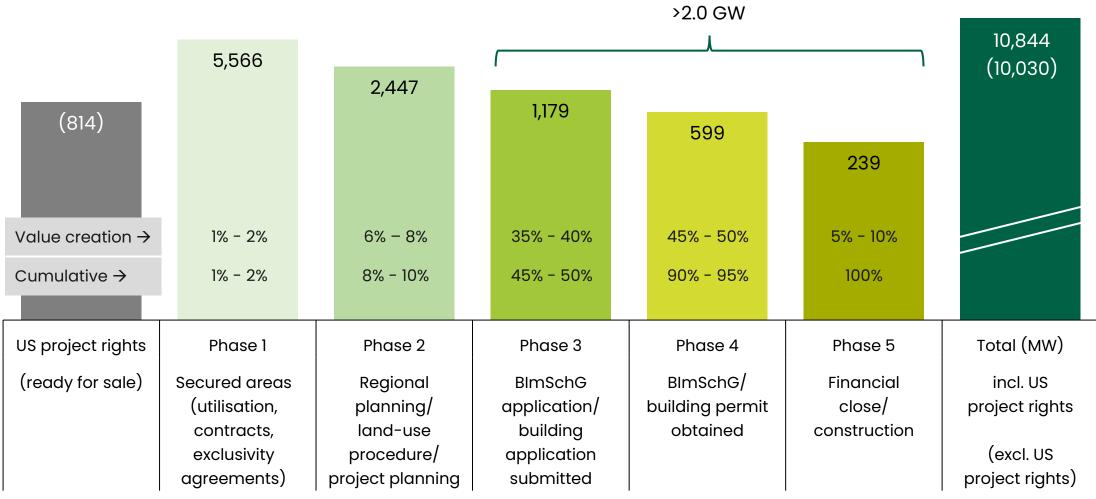
H1 2023

All figures as at the reporting date. ¹Updated every 31 December and 30 June.



First half-year 2023

Strong project pipeline expansion by ~600 MW in total vs. 31/12/2022

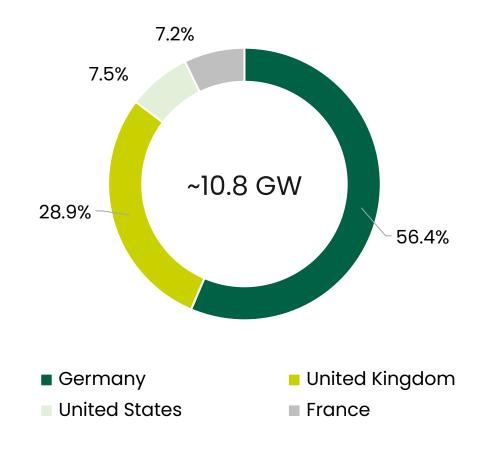


BImSchG = German Federal Immission Control Act

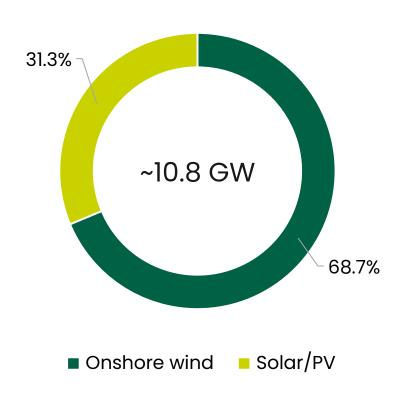


First half-year 2023 Project pipeline diversification

Regional diversification



Technological diversification





First half-year 2023
Profit and loss statement (Group)

In € million	H1 2023	H1 2022	Change
Sales	65.2	52.5	24.2%
Total output	110.5	88.0	25.6%
EBITDA	47.2	30.7	53.7%
EBIT	36.7	20.5	79.0%
EBT	27.8	12.2	127.9%
Group result	21.0	8.5	147.1%
Earnings per share (in €)	1.50	0.61	145.9%





First half-year 2023

Sales and EBT contribution by segment & balance sheet details

Project development & sales (onshore wind, solar)

In € million	H1 2023	H1 2022	Change
Sales (external)	19.8	13.0	52.3%
EBT	9.3	-3.5	n/a

Power generation in the Group's own wind and solar parks

In € million	H1 2023	H1 2022	Change
Sales (external)	42.5	36.8	15.5%
EBT	16.5	13.5	22.2%

Operation, development & others

In € million	H1 2023	H1 2022	Change
Sales (external)	2.7	2.6	3.8%
EBT	2.0	2.2	-9.1%

Balance sheet

In € million	30/06/2023	31/12/2022	Change
Total assets	643.7	633.6	1.6%
Tangible assets	298.2	307.5	-3.0%
Equity	128.4	123.7	3.8%
Equity ratio (in %)	19.9	19.5	0,4 pp
Cash & cash equ.	94.3	127.0	-25.7%





Agenda

- 1) Energiekontor at a glance
- 2) Financial year 2022
- 3) First half-year 2023
- 4) First nine months 2023
- 5) Outlook and mid-term strategy
- 6) Share and shareholder structure
- 7) Additional information



First nine months 2023

Key developments



Project pipeline expanded again – guidance

confirmed

- Project pipeline expansion at all levels
- Own generation capacity slightly increased
- Successful bid in British tender process
- Further commissionings, financial closes and sales expected in Q4 2023
- Guidance confirmed for FY 2023
- Growth strategy 2023 2028 confirmed



First nine months 2023

Operational progress

Well-filled project pipeline already exceeding FY 2022

Generation Wind/solar Generation capacity park projects capacity (MW/MWp) (number) (MW/MWp)

2022

>80% of total track record since 1990 (1.3 GW)

>1/4 utility scale solar PV

	(number)	(MIVV/MIVVP)	(number)	(MW/MW)
Project sales	4	116	8	96
Under construction	7	220	10	165
Commissioned	7	109	11	94
Building permits (available)	27	779	22	750
Own portfolio (number of own parks)	40	392	40	384
Project pipeline (excl. US project rights)		10.0 GW ¹		9.6 GW
Project pipeline (incl. US project rights)		10.8 GW ¹		10.2 GW

Wind/solar

(number)

park projects

9M 2023

All figures as at the reporting date. ¹As at 30 June 2023; updated every 31 December and 30 June.



Agenda

- 1) Energiekontor at a glance
- 2) Financial year 2022
- 3) First half-year 2023
- 4) First nine months 2023
- 5) Outlook and mid-term strategy
- 6) Share and shareholder structure
- 7) Additional information



Outlook and mid-term strategy

Guidance confirmed again on 13 November 2023

In € million	2022(R)	2023(G)	2023(G)
Group	62.3	+10% to +20%	68.5 to 74.8
Project development & sales	28.4	Significant increase	\bigcirc
Power generation (own parks)	30.0	Below PY	\bigcirc
Operation, development & others	4.5	Below PY	⊘

(R): as reported; (G): guidance.

Targets¹ for Q4 2023

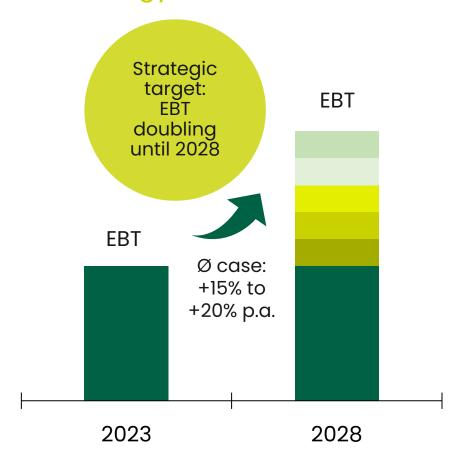
- Commissioning of 3 wind parks (~50 MW in total)
- Financial close of several solar parks (up to 200 MWp)
- Additional project sales

¹As project delays can generally arise in project business, which can result in timeline shifts, Energiekontor confirms its guidance as usual on the assumption that those projects relevant to the Group's results will be commissioned as planned and that project sales still under negotiation will be completed as scheduled by the end of the year. Also not taken into account are the unexpected deterioration in meteorological conditions and other unforeseeable events.



Outlook and mid-term strategy

Growth strategy 2023 - 2028



¹Based on the reference year 2023, for which Energiekontor had issued a target Group EBT of € 55 to 60 million as part of its five-year strategy 2018 - 2023. In case of successful implementation, this would result in a Group EBT of around € 120 million for the 2028 financial year.

Key strategic directions

- Growth based on proven organic growth model (50/50 takeover rate)
- Focus on established technologies (onshore wind and solar); further expansion of solar business
- Concentration on current country markets with stable long-term legal, economic and political market environment
- Regional expansion in existing country markets
- Setting up additional regional teams and offices
- Focus on profitability, organizational efficiency and cost leadership

Project pipeline potentials until end of 2028

- Realisation volume of 3 to 4 GW in total
- Expansion of Group-owned portfolio of 1.5 to 2.0 GW



Agenda

- 1) Energiekontor at a glance
- 2) Financial year 2022
- 3) First half-year 2023
- 4) First nine months 2023
- 5) Outlook and mid-term strategy
- 6) Share and shareholder structure
- 7) Additional information



Share and shareholder structure

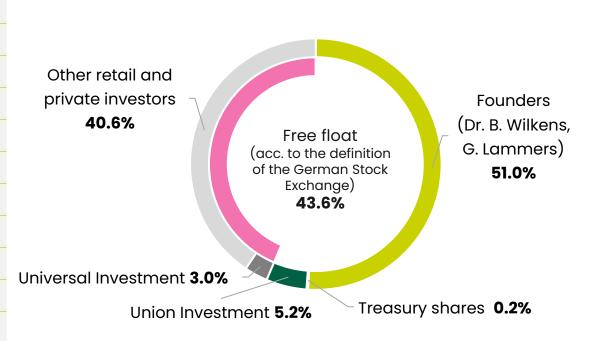
Basic information

Key share data

nto, on an o diato	
WKN · ISIN	531350 · DE0005313506
Bloomberg · Reuters	EKT
Class of shares	No-par-value bearer shares
Listing	Deutsche Börse, Frankfurt
Marketplaces	XETRA, Frankfurt, all other German marketplaces
Market segment	General Standard
Designated sponsor	ODDO BHF Corporates & Markets AG
Indices	SDAX, TecDAX, MSCI Global Small Cap Index
Share capital ¹	€13,959,359.00
Number of shares ¹	13,959,359
Initial listing	25 May 2000
Last share split	7 November 2001 (1:4)

¹As at 30 September 2023.

Shareholder structure¹

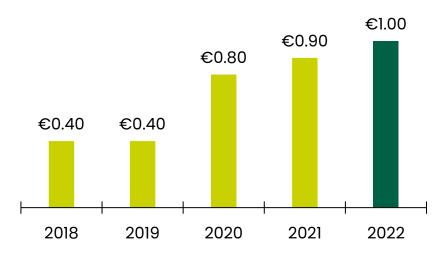




Share and shareholder structure

Dividend payout and analysts coverage

Dividends



Coverage

Broker/Institute	Recommendation	Price target	Last update
First Berlin	Buy	€116.00	15/11/2023
Hauck & Aufhäuser	Buy	€121.00	14/11/2023
Metzler	Buy	€140.00	14/11/2023
M.M. Warburg	Buy	€136.00	14/11/2023
Stifel	Hold	€86.00	09/11/2023



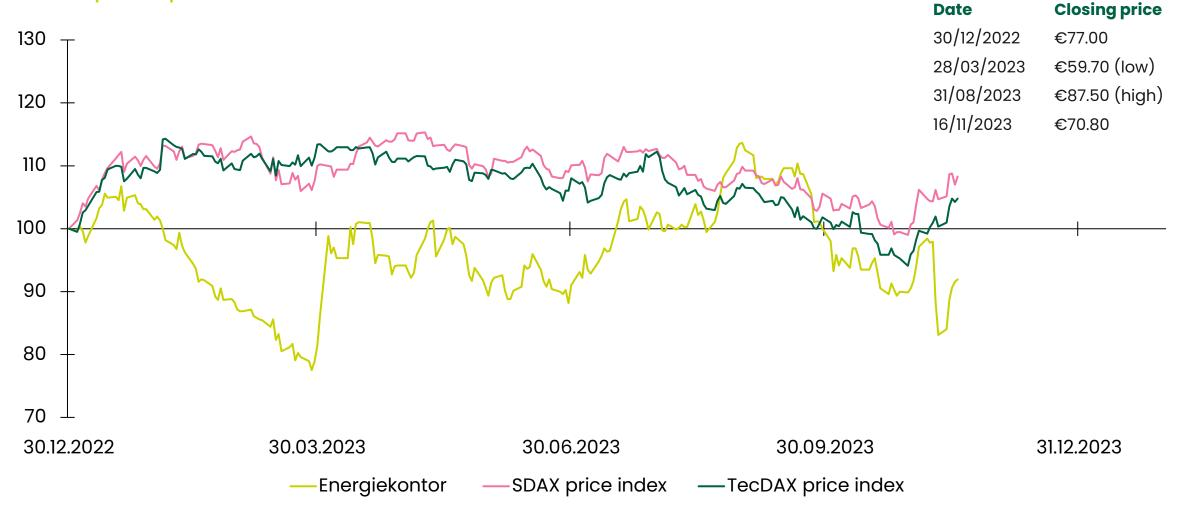
Research updates

A continuously updated overview of our analysts' opinions as well as the corresponding consensus are available at https://www.energiekontor.de/en/investor-relations/shareholders-information.html.



Share and shareholder structure

Share price performance vs. benchmark indices



Source: Refinitiv; XETRA; indexed closing prices in %; as at 16 November 2023.



Agenda

- 1) Energiekontor at a glance
- 2) Financial year 2022
- 3) First half-year 2023
- 4) First nine months 2023
- 5) Outlook and mid-term strategy
- 6) Share and shareholder structure
- 7) Additional information



Additional information

Financial calendar and news

Date	Event	Location/type
16 January 2024	ODDO BHF Forum	Virtual
28 March 2024	Figures for the 2023 financial year	Publication
13 May 2024	Interim statement on the first quarter of 2024	Publication
12 August 2024	Half-year financial report for 2024	Publication
14 November 2024	Interim statement on the third quarter of 2024	Publication

Reporting and news

Our financial reports, interim statements as well as press and adhoc releases are available at https://www.energiekontor.de/en/news.html.

Newsletter

Keep up to date on the latest developments. Sign up for our newsletter at https://www.energiekontor.de/en/newsletter-subscription.html.



Additional information

Contact

Investor & Public Relations

Julia Pschribülla
Head of Investor & Public Relations
Tel: +49 (0)421-3304-126
Email: <u>ir@energiekontor.com</u>

Energiekontor AG

Mary-Somerville-Strasse 5 28359 Bremen Germany

Phone: +49 (0)421-3304-0 Fax: +49 (0)421-3304-444 Email: <u>info@energiekontor.de</u> Web: <u>www.energiekontor.de</u>



EMAS

IecDA



Disclaimer

The information in this presentation does not constitute an offer to buy or sell securities or a solicitation of an offer to buy securities but is provided for informational purposes only.

The information contained in this presentation is directed exclusively at interested parties domiciled or resident in Germany. Only such interested parties are permitted to access the information in this presentation. All information is provided without warranty.

The information is not intended for investors in the United States, the United Kingdom of Great Britain and Northern Ireland, Canada, Japan, Australia or any other jurisdiction in which the distribution of such information may be restricted or prohibited. Persons into whose possession the information in this presentation comes are urged to inform themselves about and to observe any applicable laws in such jurisdictions.

The information contained in this presentation does not constitute investment advice.

Insofar as forecasts, estimates, opinions or expectations are expressed or forward-looking statements are made in the information contained in this presentation, these statements may involve known as well as unknown risks and uncertainties. Actual developments may therefore differ materially from the expectations and assumptions expressed.

Shares can offer great opportunities, but also inevitably involve associated risks. Shares are therefore in principle a risky investment. The loss of the investment up to the total loss is possible.

The information contained in this presentation is only intended for the respective addressee and may not be distributed or passed on without the prior consent of Energiekontor AG.